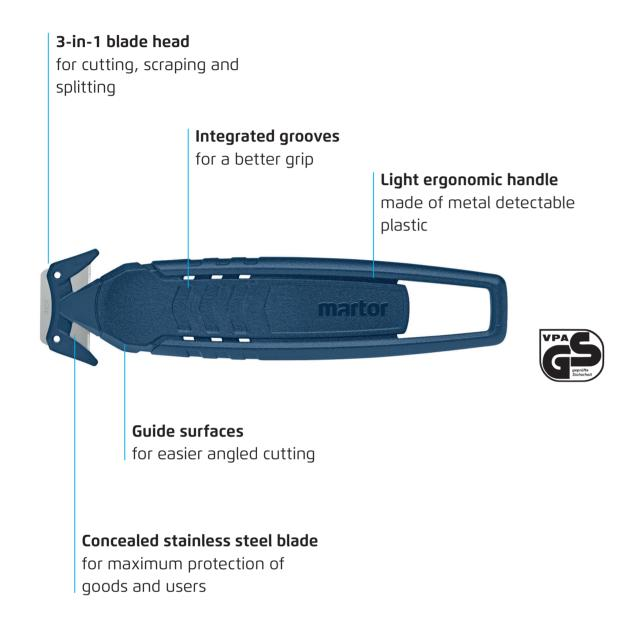
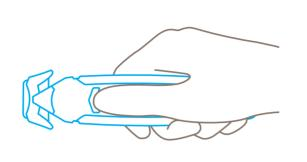
martor

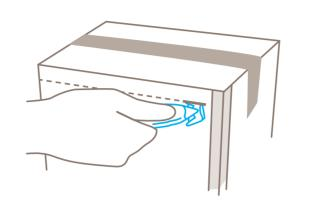
SECUMAX 150 MDP

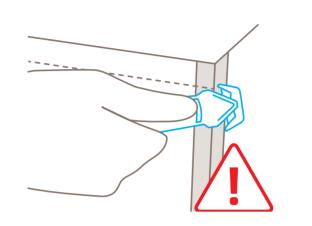


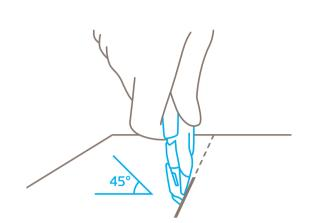
Please note: To ensure your product always functions flawlessly, regularly remove any impurities. For addition-

USAGE









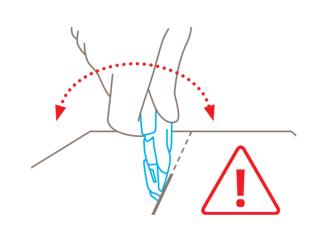
For the best possible grip, place your thumb on the **grooved surface**.

Pierce into the cutting material using either side of the cutter head.

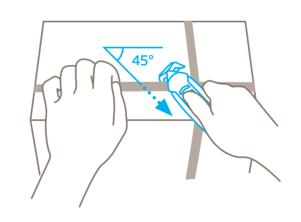
Do not lever against staples, nor force into edge protectors!

Hold the cutter at a **slight angle** when cutting open cardboard boxes.

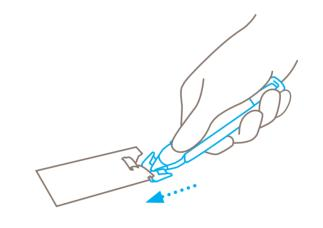
USAGE



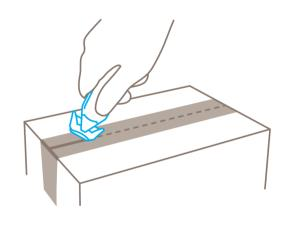
If the blade head becomes stuck, **don't force-** For best results, cut plastic strapping band fully lever the cutter!



diagonally (at a 45° angle).

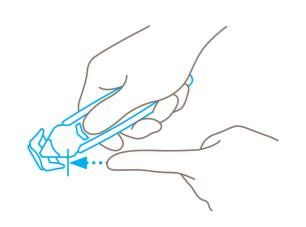


Use the small scraper at the head of the cutter for **light scraping work**: e.g. to remove labels.



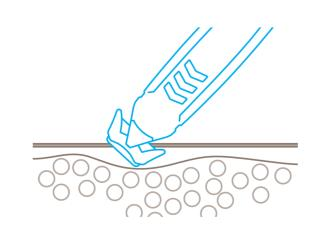
Open cardboard boxes that have been taped closed by using either side of the scraper as a tape splitter.

PROTECTION OF USER



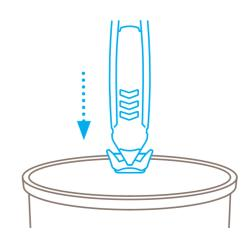
The concealed blade provides a maximum degree of **protection from cut injuries**.

PROTECTION OF GOODS



The concealed blade will not get into contact with your goods either.

DISPOSAL



The SECUMAX 150 MDP is a throw-away cutter that can be safely disposed of with your general waste.

al safety, we recommend wearing gloves.